RANFURLY NEW ZEALAND DOLLAR BALANCED FUND

FUND UPDATE

For the quarter ended 31 December 2022.

This fund update was first made publicly available on 26th January 2023.

What is the purpose of this update?

This document tells you how the Ranfurly New Zealand Dollar Balanced Fund has performed and what fees were charged. The document will help you to compare the fund with other funds. Ranfurly Strategic Limited prepared this update in accordance with the Financial Markets Conduct Act 2013. This information is not audited and may be updated.

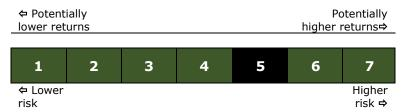
Description of this fund

The Fund invests directly into underlying funds in proportions determined by the Manager to achieve the investment objective of the Fund. The Fund currency is New Zealand Dollars (**NZD**). The objective of the Fund is to balance capital preservation and capital growth, with a level of volatility that generates a positive return with a moderate level of risk associated with investing in a mix of equity, fixed interest and cash.

Total value of the fund	\$ 10,278,352		
Number of members in the fund	62		
The date the fund started	26 May 2017		

What are the risks of investing?

Risk indicator for the Ranfurly New Zealand Dollar Balanced Fund¹.



The risk indicator is rated from 1 (low) to 7 (high). The rating reflects how much the value of the fund's assets goes up and down. A higher risk generally means higher potential returns over time, but more ups and downs along the way.

To help you clarify your own attitude to risk, you can seek financial advice or work out your risk profile at www.sorted.org.nz/tools/investor-kickstarter.

Note that even the lowest category does not mean a risk-free investment, and there are other risks that are not captured by this rating.

This risk indicator is not a guarantee of a fund's future performance. The risk indicator is based on the returns data for a 5-year period to 31 December 2022¹. While risk indicators are usually

support@ranfurlystrategic.nz Page 1 of 5

relatively stable, they do shift from time to time. The risk indicator will continue to be updated in future fund updates.

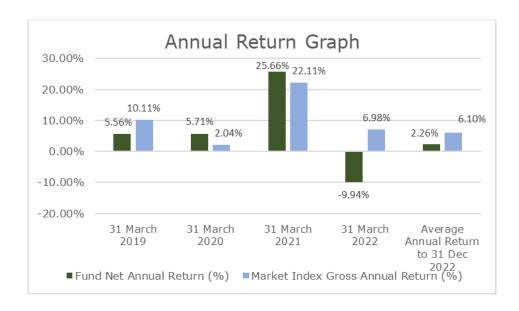
See the Product Disclosure Statement (**PDS**) for more information about the risks associated with investing in this fund.

How has the fund performed?

	Average of past 5 years	Past year
Annual return ² (after deductions for charges and tax)	1.20%	-25.76%
Annual return (after deductions for charges but before tax)	2.03%	-24.11%
Market index annual return (reflects no deduction for charges and tax)	5.48%	-12.52%

The market index annual return is a composite index calculated using 45% MSCI World, 10% MSCI AC World, 22.5% FTSE Actuaries Government All Stock, 22.5% Bank of America Merrill Lynch Sterling Non-Gilt, hedged 100% to New Zealand Dollars. This index has been the index of the fund since the inception of the fund.

More information about the market index is available on the Ranfurly Superannuation Scheme's Statement of Investment Policy and Objectives on the offer register at www.companiesoffice.govt.nz/disclose.



This shows the return after fund charges and tax for each year ending 31 March since the fund started. The last bar shows the average annual return since the fund started, up to 31 December 2022².

Important: This does not tell you how the fund will perform in the future.

Returns in this update are after tax at the highest prescribed investor rate (PIR) of tax for an individual New Zealand resident. Your tax may be lower.

support@ranfurlystrategic.nz Page 2 of 5

What fees are investors charged?

Investors in the Ranfurly New Zealand Dollar Balanced Fund are charged fund charges. In the year to 31 March 2022 these were:

% of net asset value	3
----------------------	---

Total fund charges ³	1.50%
Which are made up of—	
Total management and administration charges	1.50%
Including —	
Manager's basic fee	1.00%
Other management and administration charges ⁴	0.50%

Other charges

The Funds may incur additional charges from the Underlying Funds when making an investment or withdrawal. More information on these fees is in the 'Other Material Information' document on the Ranfurly Superannuation Scheme's offer register at www.companiesoffice.govt.nz/disclose.

Fund charges are stated GST inclusive.

Investors may also be charged individual action fees for specific actions or decisions (for example, withdrawal fees in certain circumstances, switching fee for second or subsequent fund switches). See the Product Disclosure Statement for more information about those fees.

Small differences in fees and charges can have a big impact on your investment over the long term.

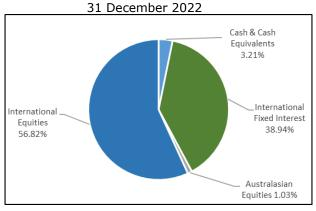
Example of how this applies to an investor

John had \$10,000 in the fund at the start of the year and did not make any further contributions. At the end of the year, John incurred a loss after fund charges were deducted of \$2,411 (that is - 24.11% of his initial \$10,000). John paid \$0 in other charges. This gives John a total loss after tax of \$2,576 for the year.

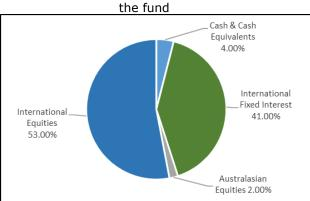
What does the fund invest in?

This shows the types of assets that the fund invests in.

Actual investment mix Actual investment mix at



Target investment mix Target investment mix for the fund



support@ranfurlystrategic.nz Page 3 of 5

Top 10 investments

Asset Name	Percentage of Fund Net Assets	Country	Туре	Credit Rating
Baillie Gifford Managed Fund	56.02%	Great Britain	Diversified Fund	N/A
Baillie Gifford Sterling Aggregate Bond Fund	27.77%	Great Britain	International Fixed Interest	N/A
Baillie Gifford Long Term Global Growth Investment Fund	9.09%	Great Britain	International Equities	N/A
Jarden Securities Limited Cash Account	3.60%	New Zealand	Cash and Cash Equivalents	N/A
Bank of New Zealand Current Account	1.07%	New Zealand	Cash and Cash Equivalents	AA-
Jarden Securities Limited	2.46%	New Zealand	Other ⁵	N/A

The top 6 investments represent 100.01% of the fund's net asset value.

The fund invests into underlying funds denominated in Sterling and we hedge these investments into New Zealand dollars targeting a 100% hedge of the Sterling currency exposure.

The hedging policy of the fund is to hedge the Sterling investments to New Zealand dollars to give investors exposure in New Zealand dollars. The manager of the underlying fund may hedge some or all of this currency exposure back to Sterling.

Key personnel

Name	Current Position	Time in current position	Previous or other current position	Time in previous or other current position
Christopher Wells	Director	7 years and	Director,	4 years and
	Ranfurly Strategic Limited	5 months	Infiniti Solutions Limited	5 months
Kenji Steven	Director	6 years and	Chairman,	10 years and
	Ranfurly Strategic Limited	8 months	Infiniti Capital	2 months

Further information

You can also obtain this information, the PDS for the Ranfurly Superannuation Scheme, and some additional information from the offer register at www.companiesoffice.govt.nz/disclose.

Notes

- ¹ This fund came into existence on 26 May 2017 and received its first investment on 27 October 2017.
- ² From 1st April 2021 the methodology for calculating performance after tax has been changed. The Annual Returns Graph periods after 1st April 2021 use the new methodology for the amounts reported.
- ³ The Annual Fund Charges are calculated based on actual assets under management, actual fees and expenses of the fund from 1 April 2021 to 31 March 2022. More information on the Annual Fund Charges is available in the 'Other Material Information' document on the Ranfurly Superannuation Scheme's offer register at www.companiesoffice.govt.nz/disclose.
- ⁴ Other Management and Administration Charges are calculated based on actual assets under management, actual fees and expenses and actual underlying fund manager fees of the fund from 1 April 2021 to 31 March 2022. More information on the Other Management and Administration Charges is available in the 'Other Material Information' document on the Ranfurly Superannuation Scheme's offer register at www.companiesoffice.govt.nz/disclose.
- ⁵ Other investments is made up of unrealised gains on NZD:GBP forward currency contracts.

Phone +64 3 928 1440

Email: support@ranfurlystrategic.nz Web: www.ranfurlysuperannuation.nz

For more information about the Scheme, please visit www.ranfurlysuperannuation.nz, contact us on +64 3 928 1440 or talk to your Adviser today. A Product Disclosure Statement is available from our website or on request and free of charge.